LOW-FLOW PRESSURE REGULATOR















Max Inlet: 690 bar (10,000 psi)

Max Outlet: 414 bar (6,000 psi)

Cv 0.1





INTRODUCING THE LF540...

The LF540 is a compact and economical piston-sensed, low-flow regulator with precision machined sensing elements to allow fine pressure control up to 414 bar (6,000 psi).

Its load bearings and large handwheel offer low torque adjustment, and the LF540 can be supplied as non-venting or self-venting, non-captured (on gas only).

Please Note: Cv 0.3 is only available as non-venting.

SPECIFICATION

Max. Rated Inlet Pressure	690 bar (10,000 psi)
Outlet Ranges	Up to 414 bar (6,000 psi)
Design Proof Pressure	150% max. working pressure
Seat Leakage	In accordance with ANSI/FCI 70-3
Weight	2.3kg (5lbs)

STANDARD MATERIALS OF CONSTRUCTION

PART	MATERIALS
Body and Bonnet	ASTM A479 316/316L Stainless Steel (UNS S31600/S31603)
Main Valve Pin	ASTM A479 316/316L Stainless Steel
Soft Seat	PEEK™ (450G)
Valve Spring	ASTM A479 S42 Stainless Steel
valve Spring	(UNS S43100)
Piston	ASTM A479 316/316L Stainless Steel
Handwheel	Nylon
O-Rings	FKM/FPM (Viton)
Loading Spring	Silicon Chrome Wire
Filter	40 Microns

Note: Pressure regulator rating may be limited by connection type, Cv and/or seat material. Contact the office for specific pressure or temperature requirements.

FEATURES AND BENEFITS

1 PISTON SENSING ELEMENT

Perfect for use in challenging conditions.

PRECISION MACHINED SENSING ELEMENT

For accurate pressure control.

3 COMPACT DESIGN

Perfect for when installation space is restricted.

SELF-VENTING OR **NON-VENTING**

Versatile use for a wide range of applications.

Product availability and specifications contained herein are subject to change without notice. Consult local distributor or factory for potential revisions and/or service related issues Pressure Tech Ltd support with product selection recommendations only - it is the users responsibility to ensure the product is suitable for their specific application requirements.







LOW-FLOW PRESSURE REGULATOR















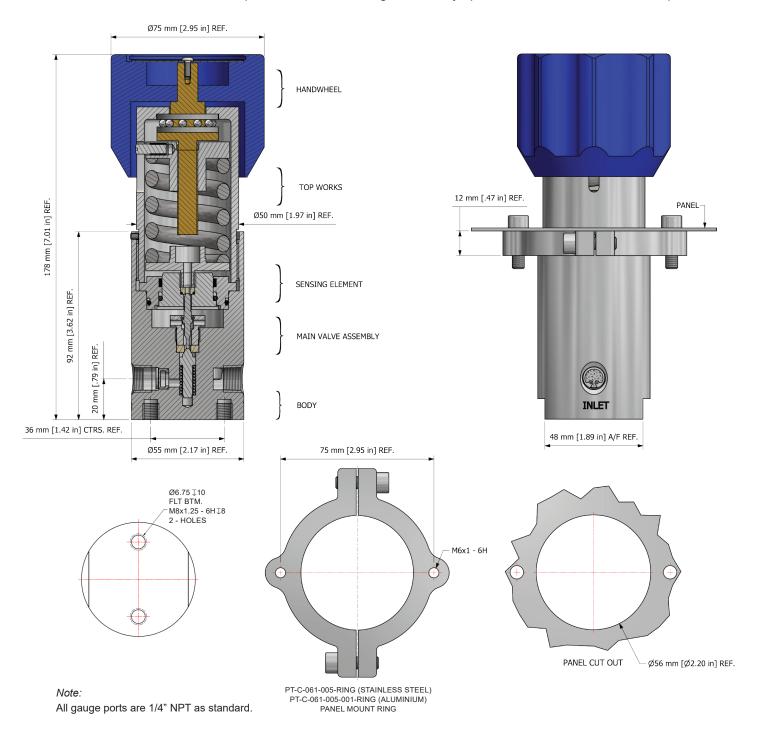
Max Inlet: 690 bar (10,000 psi)

Max Outlet: 414 bar (6,000 psi)

Cv 0.1

DRAWINGS AND INSTALLATION DIMENSIONS

Dimensions shown for 1/4" NPT option and standard configurations only - please contact the office for other options.



Product availability and specifications contained herein are subject to change without notice. Consult local distributor or factory for potential revisions and/or service related issues Pressure Tech Ltd support with product selection recommendations only - it is the users responsibility to ensure the product is suitable for their specific application requirements







LOW-FLOW PRESSURE REGULATOR



• Gas • Liquid

Diaphragm

Piston

Self-Venting

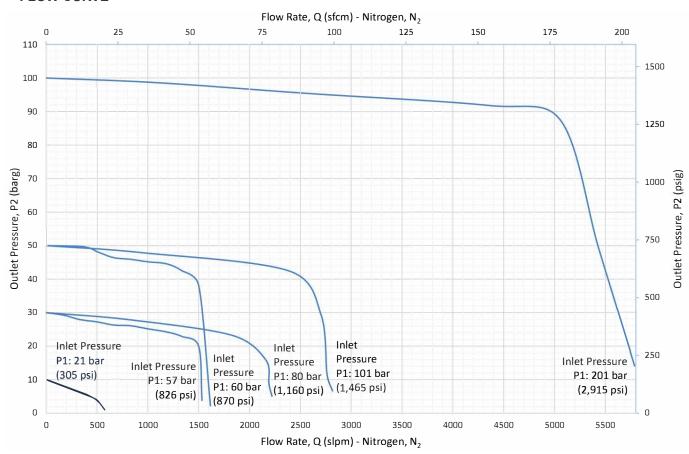
Non-Venting

Max Inlet: 690 bar (10,000 psi)

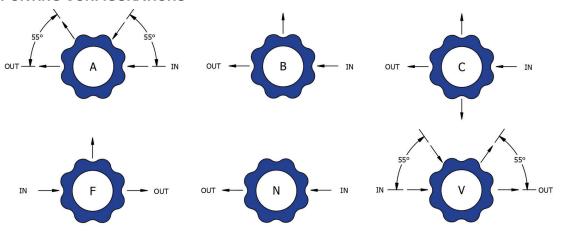
Max Outlet: 414 bar (6,000 psi)

Cv 0.1

FLOW CURVE



PORTING CONFIGURATIONS



Note:

Additional porting configurations are available - please contact the office for further information.

Product availability and specifications contained herein are subject to change without notice. Consult local distributor or factory for potential revisions and/or service related issues.

Pressure Tech Ltd support with product selection recommendations only - it is the users responsibility to ensure the product is suitable for their specific application requirements.





LOW-FLOW PRESSURE REGULATOR



• Gas • Liquid

DiaphragmPiston

Self-Venting

Non-Venting

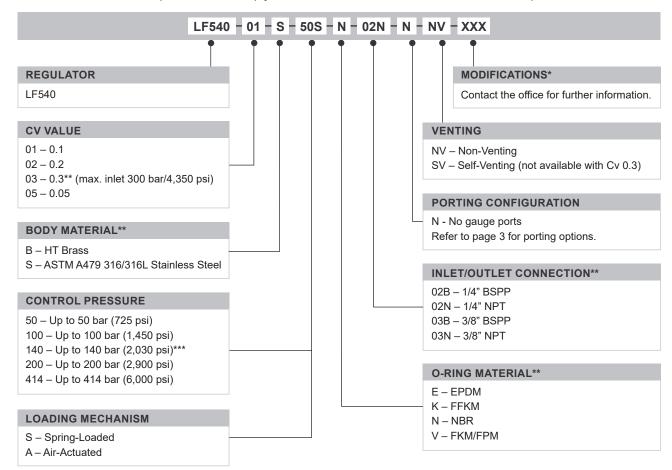
Max Inlet: 690 bar (10,000 psi)

Max Outlet: 414 bar (6,000 psi)

Cv 0.1

ORDERING INFORMATION

To build a Pressure Tech part number, simply combine the characters identified below in sequence:



	DA DT 11111DED	PECCENTION	
	PART NUMBER	DESCRIPTION	
Service Kit	SRK-LF540	Various options available	
Panel Mounting Ring	PT-C-061-005-RING	Stainless Steel panel mount ring	
Panel Mounting Ring	PT-C-061-005-001-RING	Aluminium panel mount ring	

TRADEMARKS: PEEK™ is a trademark of Victrex PLC

- Where applicable
- ** Other connections/materials may be available

Product availability and specifications contained herein are subject to change without notice. Consult local distributor or factory for potential revisions and/or service related issues Pressure Tech Ltd support with product selection recommendations only - it is the users responsibility to ensure the product is suitable for their specific application requirements





PRESSURE TECH LTD

Unit 24, Graphite Way, Hadfield, Glossop, Derbyshire, UK, SK13 1QH +44 (0)1457 899 307 | sales@pressure-tech.com | www.pressure-tech.com

